HKCNP Poverty Forum 2018

'How to equip grassroots children from the starting line

2018.11.22

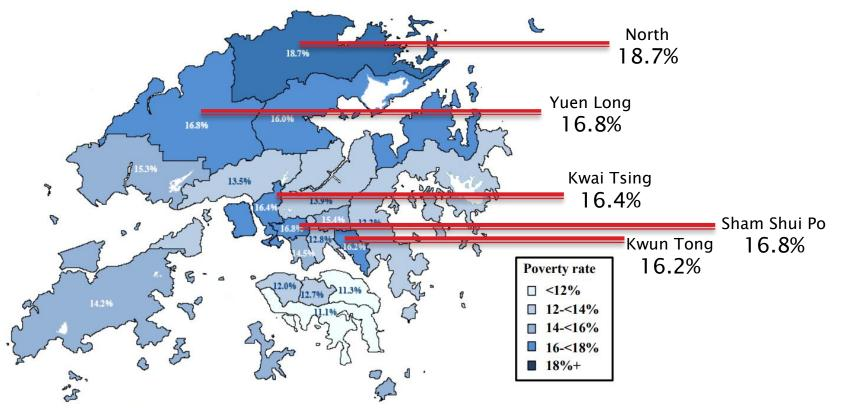


Hong Kong Poverty Statistics

According to analysis of the poverty situation in Hong Kong in 2016 :

- Population living in poverty : 995,800人
- Households in poverty : 412,400
- Children below 18 y.o.: 172,000人

Which districts are the poorest?



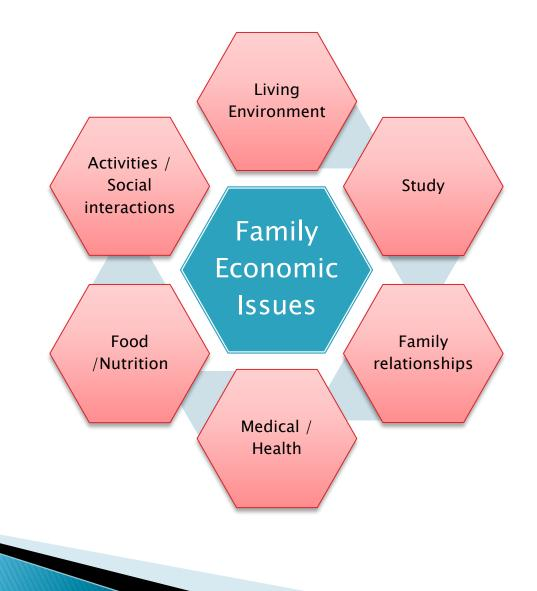
Note:Based on poverty statistics after recurrent cash intervention.Source:General Household Survey, Census and Statistics Department.

Analysis of poverty situation in Hong Kong in 2016

Sham Shui Po (SSP) Poverty Situation

- SSP current population = approx. 400,000
 Family households = approx. 148,000
- Median income = \$22,000
 (Hong Kong median income = \$26,500)
- Population 14 y.o. & below = 49,300 (12.3%)
- Population between 15–24 y.o. = 40,500 (10.01%)
- According to Hong Kong Poverty Situation Report 2016 :
- > SSP poverty population = 63,200 (Family households = 25,400)
- Single parent households = 8.5%
 New immigrant households=5.8% (both higher than other districts)
- Families with children & Working poor households are 34.7% and 37.5% respectively
- Population on CSSA = 21.5% (highest among 18 districts)

Situation grassroots children face



Living Environment

- Subdivided flats, partitioned rooms
- Gross area of subdivided flats ranges from 7-13 m²
- Kitchen and washroom usually in the same area; sleeping, eating and studying are usually on the bed
- Limited space for children directly affects their growth





Food/Nutrition

- According to a survey of dietary conditions of grassroots children from the People Service Centre, among 216 children from Sham Shui Po, Yau Tsim Mong, Kowloon City, Wong Tai Sin, Tuen Mun families, about 17.6% have experienced 'hunger', 'eating one meal less' or 'not eating for the whole day'.
- Inadequate kitchen, only one burner stove and rice cooker; poor ventilation, can only cook simple meals
- To save money, usually purchase less or no meat





Medical/Health

 Purchase non-prescribed drugs for most illnesses

ACCIDENT & EMERGI

急



或加價至\$220

极漏間跑






Study Issues

- Overly stressed re academic results
- Children lack encouragement
- Parents lack knowledge in instructing their children in their homework
- Parents cannot afford tutoring





Activities / Social interactions

- School
- Home
- Parks



Game : Let's Count!

How much does a family of four spend each month?



Case study for 4-person household

Occasionally sick. Relatives'

wedding/ funeral. New

school year starts.

Chinese New

Year etc.

Mr. & Mrs. Chan, family of 4, son P.5, daughter P.2. Mrs. Chan works as a housewife, Mr. Chan works as a construction worker. Monthly income: \$15,000.

Expenditure Item	Cost
Rental	5,300.00
Water & electricity bill	500.00
Food (\$150 X 30) (Mr. Chan brings lunch)	4,500.00
Children's lunch fees (\$380 X 2)	760.00
Internet/phone bills	400.00
Tutoring fee for one child	800.00
Insurance fee	500.00
Transportation fee	750.00
Other expenditures	500.00
Monthly Expenditures:	14,010.00

Case study for Single Parent Family (3-person household)

Ms Cheung works as a construction worker. Monthly income \$13,000. Has two daughters – elder daughter F.2, younger daughter P.5

Expenditure ItemCostRental5,000.00Water & electricity bill300.00Family meals (Ms Cheung brings lunch)2,000.00Elder daughter's lunch & transportation fees1,500.00Lunch for younger daughter (Community Care Fund sponsor)0Transportation fees800.00Support for parents3,000.00Monthly Expenditures:12,600.00			
Water & electricity bill300.00Two dadgitters, no tutoring. Younger daughter diagnosed with dyslexia during P.2 but ha snot attended any therapy.Water & electricity bill300.00Family meals (Ms Cheung brings lunch)2,000.00Elder daughter's lunch & transportation fees1,500.00Lunch for younger daughter (Community Care Fund sponsor)0Transportation fees800.00Support for parents3,000.00	Expenditure Item	Cost	
Water & cleetheity binSoor.ooFamily meals (Ms Cheung brings lunch)2,000.00Elder daughter's lunch & transportation fees1,500.00Lunch for younger daughter (Community Care Fund sponsor)0Transportation fees800.00Support for parents3,000.00	Rental	5,000.00	Younger daughter diagnosed with dyslexia during P.2 but ha snot attended any
Family meals (Ms Cheung brings lunch)2,000.00daughterElder daughter's lunch & transportation fees1,500.00daughter diagnosed with dyslexia during P.2 but ha snot attended any therapy.Lunch for younger daughter (Community Care Fund sponsor)0ha snot attended any therapy.Transportation fees800.00Support for parents3,000.00	Water & electricity bill	300.00	
Lunch for younger daughter (Community Care Fund sponsor)1,300.00with dyslexia during P.2 but ha snot attended any therapy.Transportation fees800.00Support for parents3,000.00	Family meals (Ms Cheung brings lunch)	2,000.00	
Lunch for younger daughter0(Community Care Fund sponsor)ha snotTransportation fees800.00Support for parents3,000.00	5	1,500.00	
Support for parents3,000.00		0	
	Transportation fees	800.00	
Monthly Expenditures: 12,600.00	Support for parents	3,000.00	
	Monthly Expenditures:	12,600.00	

What we are doing...

- Academic support : English, Interest Classes
- Outings : Bowling, Movie, Ocean Park, etc.
- Family Activities : The Peak, Tai O, Museum
- SEN Support
- Food Aid : Bread, milk powder, meal vouchers
- Practical Needs : Schoolbags, sportswear
- Caring : Home visitation
- Resources referral : Interim Housing Plan



Challenges & Prospects



